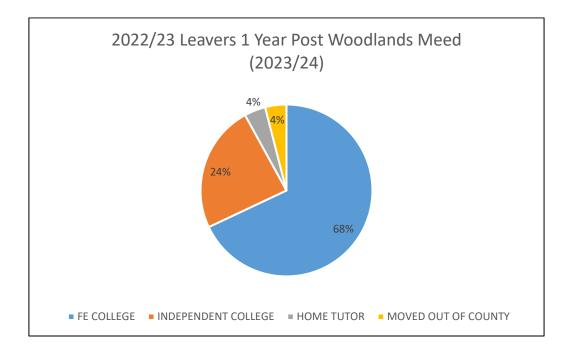
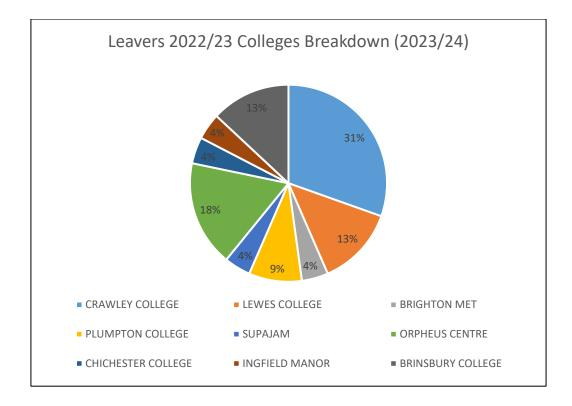
Leavers 2022/23 Destination Data Report

| 2022/23 Leavers Destinations | 1 Year Post WM 2023/24 | | 2 Years Post WM 2024/25 | | 3 Years Post WM 2025/26 | | 4 Years Post WM 2026/27 | | 5 Years Post WM 2027/28 | |
|------------------------------------|------------------------------|----|-------------------------------|---|-------------------------------|---|-------------------------------|---|-------------------------------|---|
| 25 students | Number | % | Number | % | Number | % | Number | % | Number | % |
| FE College | 17 | 68 | | | | | | | | |
| Independent College | 6 | 24 | | | | | | | | |
| Training | 0 | 0 | | | | | | | | |
| Employment | 0 | 0 | | | | | | | | |
| NEET | 0 | 0 | | | | | | | | |
| Social Care | 0 | 0 | | | | | | | | |
| Moved Out of County | 1 | 4 | | | | | | | | |
| Home Tutor | 1 | 4 | | | | | | | | |
| No Response | 0 | 0 | | | | | | | | |



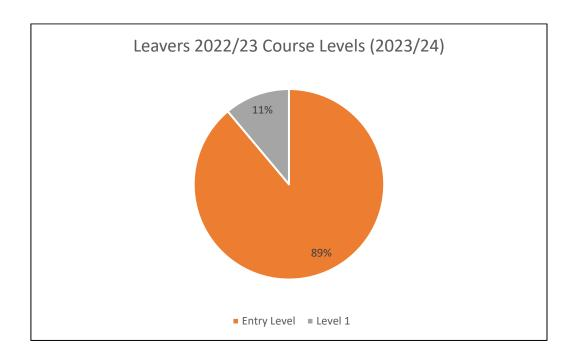
Leavers Destinations

Every student (100%) who left Woodlands Meed in 21/22 went into education (one with a home tutor, and one moved out of county). No students were NEET (Not in education, employment or training).



Colleges Breakdown

This year saw a wide and varied range of destinations again, with Crawley College being the most popular choice with 31% of students choosing this destination. 52% of students moved on to a further education college within the Chichester College Group.



Course Levels

Of the students who provided course level information; the vast majority (89%) went on to study at entry level with 11% moving on to level 1 courses.

Level 1 Courses: Creative Music Industries at Supajam and Skills for Employment in Construction Industries.